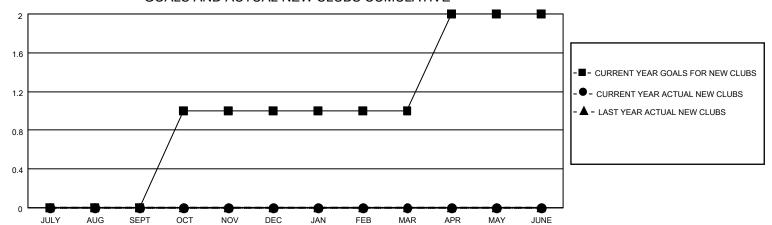
MONTHLY MEMBERSHIP PROGRESS REPORT

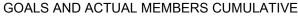
LOCATION WASHINGTON

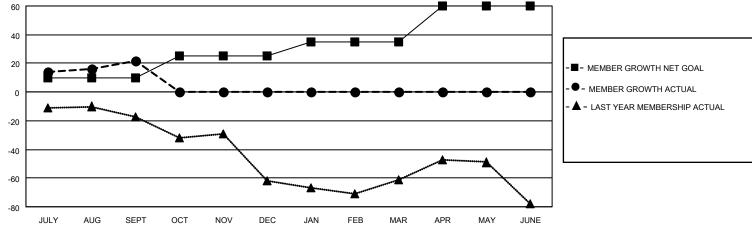
District 19 G

Clubs RESULTS FOR 2021-2022				Members RESULTS FOR 2021-2022			
JULY/AUG/SEPT	0	0	1	JULY/AUG/SEPT	10	49	22
OCT/NOV/DEC	1	0	0	OCT/NOV/DEC	15	0	0
JAN/FEB/MAR	0	0	0	JAN/FEB/MAR	10	0	0
APR/MAY/JUNE	1	0	0	APR/MAY/JUNE	25	0	0

GOALS AND ACTUAL NEW CLUBS CUMULATIVE







DROPPED CLUBS: 1		14 CLUBS OF 39 ADDED 1 OR MORE NEW MEMBERS	GENDER DISTRIBUTION		
		WORE NEW WEWBERS	MALE	734 (61.42%)	
			FEMALE	461 (38.58%)	
DROPPED MEMBERS			NON BINARY	0 (0.00%)	
DECEASED	5		PREFER NOT TO ANSWER	0 (0.00%)	
CLUB CANCELLED	0	CLICK HERE FOR CUMULATIVE	TOTAL FAMILY UNIT MEMBERS 321		
OTHER	17	MEMBERSHIP DATA	TO THE TANKET ON THE MEMBERS	•	
TOTAL	22		FAMILY MEMBERS PAYING HALF DUES 164		

Results as of: 9/30/2021